

# REVISTA INCLUSIONES M.R. REVISTA DE HUMANIDADES VCIENCIAS SOCIALES

#### **CUERPO DIRECTIVO**

Director Dr. Juan Guillermo Mansilla Sepúlveda Universidad Católica de Temuco, Chile

Editor OBU - CHILE

Editor Científico Dr. Luiz Alberto David Araujo Pontificia Universidade Católica de Sao Paulo, Brasil

Editor Europa del Este Dr. Aleksandar Ivanov Katrandzhiev Universidad Suroeste "Neofit Rilski", Bulgaria

#### **Cuerpo Asistente**

Traductora: Inglés Lic. Pauline Corthorn Escudero Editorial Cuadernos de Sofía, Chile

Portada Lic. Graciela Pantigoso de Los Santos Editorial Cuadernos de Sofía, Chile

#### **COMITÉ EDITORIAL**

Dra. Carolina Aroca Toloza Universidad de Chile, Chile

**Dr. Jaime Bassa Mercado** Universidad de Valparaíso, Chile

**Dra. Heloísa Bellotto** Universidad de Sao Paulo, Brasil

Dra. Nidia Burgos Universidad Nacional del Sur, Argentina

Mg. María Eugenia Campos Universidad Nacional Autónoma de México, México

**Dr. Francisco José Francisco Carrera** *Universidad de Valladolid, España* 

Mg. Keri González Universidad Autónoma de la Ciudad de México, México

**Dr. Pablo Guadarrama González** Universidad Central de Las Villas, Cuba

# CUADERNOS DE SOFÍA EDITORIAL

Mg. Amelia Herrera Lavanchy Universidad de La Serena, Chile

Mg. Cecilia Jofré Muñoz Universidad San Sebastián, Chile

Mg. Mario Lagomarsino Montoya Universidad Adventista de Chile, Chile

**Dr. Claudio Llanos Reyes** Pontificia Universidad Católica de Valparaíso, Chile

**Dr. Werner Mackenbach** Universidad de Potsdam, Alemania Universidad de Costa Rica, Costa Rica

Mg. Rocío del Pilar Martínez Marín Universidad de Santander, Colombia

**Ph. D. Natalia Milanesio** Universidad de Houston, Estados Unidos

Dra. Patricia Virginia Moggia Münchmeyer Pontificia Universidad Católica de Valparaíso, Chile

**Ph. D. Maritza Montero** *Universidad Central de Venezuela, Venezuela* 

Dra. Eleonora Pencheva Universidad Suroeste Neofit Rilski, Bulgaria

Dra. Rosa María Regueiro Ferreira Universidad de La Coruña, España

Mg. David Ruete Zúñiga Universidad Nacional Andrés Bello, Chile

**Dr. Andrés Saavedra Barahona** Universidad San Clemente de Ojrid de Sofía, Bulgaria

**Dr. Efraín Sánchez Cabra** Academia Colombiana de Historia, Colombia

**Dra. Mirka Seitz** Universidad del Salvador, Argentina

**Ph. D. Stefan Todorov Kapralov** South West University, Bulgaria

# REVISTA INCLUSIONES M.R. REVISTA DE HUMANIDADES

Y CIENCIAS SOCIALES

### **COMITÉ CIENTÍFICO INTERNACIONAL**

Comité Científico Internacional de Honor

**Dr. Adolfo A. Abadía** Universidad ICESI, Colombia

**Dr. Carlos Antonio Aguirre Rojas** Universidad Nacional Autónoma de México, México

**Dr. Martino Contu** Universidad de Sassari, Italia

**Dr. Luiz Alberto David Araujo** Pontificia Universidad Católica de Sao Paulo, Brasil

**Dra. Patricia Brogna** Universidad Nacional Autónoma de México, México

**Dr. Horacio Capel Sáez** Universidad de Barcelona, España

**Dr. Javier Carreón Guillén** Universidad Nacional Autónoma de México, México

Dr. Lancelot Cowie Universidad West Indies, Trinidad y Tobago

Dra. Isabel Cruz Ovalle de Amenabar Universidad de Los Andes, Chile

**Dr. Rodolfo Cruz Vadillo** Universidad Popular Autónoma del Estado de Puebla, México

**Dr. Adolfo Omar Cueto** Universidad Nacional de Cuyo, Argentina

**Dr. Miguel Ángel de Marco** Universidad de Buenos Aires, Argentina

**Dra. Emma de Ramón Acevedo** *Universidad de Chile, Chile* 

**Dr. Gerardo Echeita Sarrionandia** Universidad Autónoma de Madrid, España

**Dr. Antonio Hermosa Andújar** *Universidad de Sevilla, España* 

Dra. Patricia Galeana Universidad Nacional Autónoma de México, México

# CUADERNOS DE SOFÍA EDITORIAL

Dra. Manuela Garau Centro Studi Sea, Italia

**Dr. Carlo Ginzburg Ginzburg** Scuola Normale Superiore de Pisa, Italia Universidad de California Los Ángeles, Estados Unidos

**Dr. Francisco Luis Girardo Gutiérrez** Instituto Tecnológico Metropolitano, Colombia

José Manuel González Freire Universidad de Colima, México

**Dra. Antonia Heredia Herrera** Universidad Internacional de Andalucía, España

Dr. Eduardo Gomes Onofre Universidade Estadual da Paraíba, Brasil

Dr. Miguel León-Portilla Universidad Nacional Autónoma de México, México

Dr. Miguel Ángel Mateo Saura Instituto de Estudios Albacetenses "Don Juan Manuel", España

Dr. Carlos Tulio da Silva Medeiros Diálogos em MERCOSUR, Brasil

+ Dr. Álvaro Márquez-Fernández Universidad del Zulia, Venezuela

**Dr. Oscar Ortega Arango** Universidad Autónoma de Yucatán, México

Dr. Antonio-Carlos Pereira Menaut Universidad Santiago de Compostela, España

**Dr. José Sergio Puig Espinosa** Dilemas Contemporáneos, México

Dra. Francesca Randazzo Universidad Nacional Autónoma de Honduras, Honduras

Dra. Yolando Ricardo Universidad de La Habana, Cuba

**Dr. Manuel Alves da Rocha** Universidade Católica de Angola Angola

Mg. Arnaldo Rodríguez Espinoza Universidad Estatal a Distancia, Costa Rica

# REVISTA INCLUSIONES M.R. REVISTA DE HUMANIDADES VICIENCIAS SOCIAL ES

**Dr. Miguel Rojas Mix** Coordinador la Cumbre de Rectores Universidades Estatales América Latina y el Caribe

**Dr. Luis Alberto Romero** CONICET / Universidad de Buenos Aires, Argentina

Dra. Maura de la Caridad Salabarría Roig Dilemas Contemporáneos, México

**Dr. Adalberto Santana Hernández** Universidad Nacional Autónoma de México, México

**Dr. Juan Antonio Seda** Universidad de Buenos Aires, Argentina

**Dr. Saulo Cesar Paulino e Silva** *Universidad de Sao Paulo, Brasil* 

**Dr. Miguel Ángel Verdugo Alonso** Universidad de Salamanca, España

**Dr. Josep Vives Rego** Universidad de Barcelona, España

**Dr. Eugenio Raúl Zaffaroni** Universidad de Buenos Aires, Argentina

Dra. Blanca Estela Zardel Jacobo Universidad Nacional Autónoma de México, México

**Comité Científico Internacional** 

Mg. Paola Aceituno Universidad Tecnológica Metropolitana, Chile

Ph. D. María José Aguilar Idañez Universidad Castilla-La Mancha, España

**Dra. Elian Araujo** Universidad de Mackenzie, Brasil

Mg. Rumyana Atanasova Popova Universidad Suroeste Neofit Rilski, Bulgaria

**Dra. Ana Bénard da Costa** Instituto Universitario de Lisboa, Portugal Centro de Estudios Africanos, Portugal

**Dra. Alina Bestard Revilla** Universidad de Ciencias de la Cultura Física y el Deporte, Cuba

# CUADERNOS DE SOFÍA EDITORIAL

**Dra. Noemí Brenta** Universidad de Buenos Aires, Argentina

Ph. D. Juan R. Coca Universidad de Valladolid, España

**Dr. Antonio Colomer Vialdel** Universidad Politécnica de Valencia, España

**Dr. Christian Daniel Cwik** Universidad de Colonia, Alemania

**Dr. Eric de Léséulec** INS HEA, Francia

Dr. Andrés Di Masso Tarditti Universidad de Barcelona, España

Ph. D. Mauricio Dimant Universidad Hebrea de Jerusalén, Israel

**Dr. Jorge Enrique Elías Caro** Universidad de Magdalena, Colombia

Dra. Claudia Lorena Fonseca Universidad Federal de Pelotas, Brasil

Dra. Ada Gallegos Ruiz Conejo Universidad Nacional Mayor de San Marcos, Perú

Dra. Carmen González y González de Mesa Universidad de Oviedo, España

**Ph. D. Valentin Kitanov** Universidad Suroeste Neofit Rilski, Bulgaria

Mg. Luis Oporto Ordóñez Universidad Mayor San Andrés, Bolivia

**Dr. Patricio Quiroga** Universidad de Valparaíso, Chile

**Dr. Gino Ríos Patio** Universidad de San Martín de Porres, Perú

**Dr. Carlos Manuel Rodríguez Arrechavaleta** Universidad Iberoamericana Ciudad de México, México

Dra. Vivian Romeu Universidad Iberoamericana Ciudad de México, México

# REVISTA INCLUSIONES M.R.

REVISTA DE HUMANIDADES Y CIENCIAS SOCIALES

**Dra. María Laura Salinas** Universidad Nacional del Nordeste, Argentina

Dr. Stefano Santasilia Universidad della Calabria, Italia

**Mg. Silvia Laura Vargas López** Universidad Autónoma del Estado de Morelos, México

# CUADERNOS DE SOFÍA EDITORIAL

**Dra. Jaqueline Vassallo** Universidad Nacional de Córdoba, Argentina

**Dr. Evandro Viera Ouriques** Universidad Federal de Río de Janeiro, Brasil

Dra. María Luisa Zagalaz Sánchez Universidad de Jaén, España

**Dra. Maja Zawierzeniec** Universidad Wszechnica Polska, Polonia

> Editorial Cuadernos de Sofía Santiago – Chile OBU – C HILE

## Indización, Repositorios y Bases de Datos Académicas

Revista Inclusiones, se encuentra indizada en:





**BIBLIOTECA UNIVERSIDAD DE CONCEPCIÓN** 



# CUADERNOS DE SOFÍA EDITORIAL

ISSN 0719-4706 - Volumen 7 / Número 4 / Octubre – Diciembre 2020 pp. 624-645

# MANAGEMENT OF THE HIGHER EDUCATION INSTITUTIONS INNOVATIVE POTENTIAL: FORMALIZATION AND EVALUATION

### Dr. Oksana V. Braslavska

Pavlo Tychyna Uman State Pedagogical University, Ukraine ORCID: https://orcid.org/0000-0003-0852-686X oksana.braslavska@udpu.edu.ua

# Dr. Oksana H. Penkova

Uman National University of Horticulture, Ukraine ORCID: https://orcid.org/0000-0002-7213-9824 marketing@udau.edu.ua

Ph. D. Ivan I. Plets

Vasyl Stefanyk Precarpathian National University, Ukraine ORCID: https://orcid.org/0000-0002-9649-6770

# ivanplets86@ukr.net

Ph. D. Taras Y. Sus

Vasyl Stefanyk Precarpathian National University, Ukraine ORCID: https://orcid.org/0000-0003-0374-3849 sus.taras@rambler.ru

# Ph. D. Nataliia V. Biloshkurska

Pavlo Tychyna Uman State Pedagogical University, Ukraine ORCID: http://orcid.org/0000-0002-7617-7836 biloshkurska.n@udpu.edu.ua

### Ph. D. Mykola V. Biloshkurskyi

Pavlo Tychyna Uman State Pedagogical University, Ukraine ORCID: https://orcid.org/0000-0002-2826-3983 biloshkurskyi.m@udpu.edu.ua

Fecha de Recepción: 05 de julio de 2020 – Fecha Revisión: 19 de julio de 2020

Fecha de Aceptación: 26 de septiembre 2020 - Fecha de Publicación: 01 de octubre de 2020

## Abstract

The purpose of this paper is to improve the innovation management of higher education institutions, taking into account the peculiarities of formalizing the structure of innovation potential, ranking, and statistical evaluation. It was used the following methods: comparative analysis, induction and deduction, sum of places method, graphic expression of statistical data, correlation analysis, linear multifactorial regression analysis, and others. The authors proposed to solve the problem of formalization of innovative potential through the systematization of 16 indicators into 4 components: physical capital potential, human capital potential, potential of government regulation, and higher education services market potential. The innovation potential management ranking was developed and tested according to the data of 20 Ukrainian pedagogical higher education institutions, using the sum of places method. It is proved the inverse relationship between the number of enrolled students and the higher education institutions sums of places. For the first time, a statistical multicollinearity test was developed and implemented as part of the correlation analysis. Statistical evaluation of the impact of innovation potential on the higher education shows that the most significant is the higher education services market potential.

### **Keywords**

Component - Correlation analysis - Multicollinearity - Regression analysis - Sum of places method

### Para Citar este Artículo:

Braslavska, Oksana V.; Penkova, Oksana H.; Plets, Ivan I.; Sus, Taras Y.; Biloshkurska, Nataliia V. y Biloshkurskyi, Mykola V. Management of the higher education institutions innovative potential: formalization and evaluation. Revista Inclusiones Vol: 7 num 4 (2020): 624-645.

> Licencia Creative Commons Atributtion Nom-Comercial 3.0 Unported (CC BY-NC 3.0) Licencia Internacional 08 (cc)



## Introduction

Innovation is increasingly important in the activities of higher education institutions (HEIs). It is institutions of higher education that are directly involved in the state's innovation process. HEIs are the subjects of the innovation process when developing innovations and new technologies. HEIs are also subjects of the innovation process when using the advanced ideas and technologies to educate students. Also, the learning process becomes the object of the innovation process today. Thus, subjectivity, as well as the objectivity of HEIs in the innovation process, are formed in the process of managing innovation potential.

Management of the innovation potential of HEIs is to organize and plan the components of the innovation potential, to control their formation and use, and to motivate the staff involved in this process. The innovation potential of HEIs should be understood as the set of interconnected resources, factors, and conditions of innovation that form the basis for enhanced reproduction. However, in the analysis of components of the innovation potential of HEIs there is an objective problem of formalization and statistical evaluation.

The relevance and practical value of the article are due to several facts. Firstly, the innovativeness of education is the main resource and a component of the innovative potential of HEIs. Secondly, formalization of the components of the innovation potential of a higher education institution is carried out taking into account the potentials of physical capital and human capital, state regulation, and the market conditions of higher education services. Thirdly, the availability of innovative potential enhances the competitive advantages of the higher education institution in the higher education services market, so it is advisable to make a statistical evaluation of its effectiveness in the context of a uniform sample of universities and across the country.

### Literature review

Among the great number of researchers of theoretical and applied aspects of innovation management, we should distinguish such as Enarson and Drucker<sup>1</sup>, Berg and Östergren<sup>2</sup>, Kozma<sup>3</sup>, Lueddeke<sup>4</sup>, Schneckenberg<sup>5</sup>, which laid a foundation for evaluating the effectiveness of innovation in higher education and its impact on economic development. Analyzing the scientific publications of the last 5 years in the context of our research, we note that they mostly investigate the innovative processes that take place in the interaction "HEIs – learning environment – national (regional) economy". Thus, Fetschenko et al. investigated diverse approaches to managing innovative integrated

<sup>&</sup>lt;sup>1</sup> Harold Enarson and Peter Drucker, "Innovation in higher education", The Journal of Higher Education Vol: 31 num 9 (1960): 495–501, https://doi.org/10.1080/00221546.1960.11777628.

<sup>&</sup>lt;sup>2</sup> Berg Barbro and Östergren Bertil, "Innovation processes in higher education", Studies in Higher Education Vol: 4 issue 2 (1979): 261–268, https://doi.org/10.1080/03075077912331377027.

<sup>&</sup>lt;sup>3</sup> B. Kozma Robert, "A grounded theory of instructional innovation in higher education", The Journal of Higher Education vol: 56 num 3 (1985): 300–319, https://doi.org/10.1080/00221546.1985.11780692.

<sup>&</sup>lt;sup>4</sup> R. Lueddeke George, "Toward a constructivist framework for guiding change and innovation in higher education", The Journal of Higher Education Vol: 70 num 3 (1999): 235–260, https://doi.org/10.1080/00221546.1999.11780763.

<sup>&</sup>lt;sup>5</sup> Dirk Schneckenberg, "Understanding the real barriers to technology-enhanced innovation in higher education", Educational Research Vol: 51 issue 4 (2009): 411–424, https://doi.org/10.1080/00131880903354741.

DR. OKSANA V. BRASLAVSKA / DR. OKSANA H. PENKOVA / PH. D. IVAN I. PLETS / PH. D. TARAS Y. SUS / PH. D. NATALIIA V. BILOSHKURSKA / PH. D. MYKOLA V. BILOSHKURSKYI

structures of education, business, and science at the regional level<sup>6</sup>. Benneworth, Pinheiro, and Karlsen investigated the impact of universities on institutional changes in regional innovation systems through the phenomenon of "place-based leadership"<sup>7</sup>. Ryan, and Daly identified the main problems, barriers, and factors for knowledge-based and investment-driven economic development in the UAE<sup>8</sup>. Al-Imarah, and Shields investigated the role of Massive Open Online Courses in the learning environment and proved that these modern innovative learning technologies are not yet capable of radically altering existing higher education models but can be an alternative in the higher education services market<sup>9</sup>. Giannopoulou, Barlatier, and Pénin analyzed the innovative characteristics (impacts and types of innovation and internal R&D investments) of firms that collaborate with research and technology organizations versus universities<sup>10</sup>. Yáñez, Uruburu, Moreno, and Lumbreras analyzed the managerial changes in the basic spheres of education and science on the example of HEIs and proved their key role in the sustainable development of society<sup>11</sup>. Vargas et al. developed ways to overcome the difficulties on the road to sustainable development, which arise in connection with economic growth, and investigated the role of the UK HEIs in this process<sup>12</sup>. Giuri, Munari, Scandura, and Toschi identify theoretically and empirically three university knowledge transfer strategies: income-generation strategy, service-to-faculty strategy, and local development strategy based on an empirical analysis of a survey of 178 university technology transfer office managers across European universities, combined with additional data sources<sup>13</sup>. Omelyanenko et al. analyzed the technology transfer as an important source of innovation creation and an integral part of business development; they considered the new specifics of technology transfer management within the Education 3.0 paradigm too<sup>14</sup>. Findler,

DR. OKSANA V. BRASLAVSKA / DR. OKSANA H. PENKOVA / PH. D. IVAN I. PLETS / PH. D. TARAS Y. SUS / PH. D. NATALIIA V. BILOSHKURSKA / PH. D. MYKOLA V. BILOSHKURSKYI

<sup>&</sup>lt;sup>6</sup> Valentina Fetschenko; Elena Shadoba; Yuriy Katkow; Natalya Shchelikova and Nikolay Glushak, "Management of innovative integrated structures of education, business and science at the regional level", Procedia – Social and Behavioral Sciences Vol: 214 (2015): 243–251, https://doi.org/10.1016/j.sbspro.2015.11.673.

<sup>&</sup>lt;sup>7</sup> Paul Benneworth; Rómulo Pinheiro and James Karlsen, "Strategic agency and institutional change: investigating the role of universities in regional innovation systems (RISs)", Regional Studies Vol: 51 issue 2 (2017): 235–248, https://doi.org/10.1080/00343404.2016.1215599.

<sup>&</sup>lt;sup>8</sup> James C. Ryan and M. Daly Timothy, "Barriers to innovation and knowledge generation: The challenges of conducting business and social research in an emerging country context", Journal of Innovation & Knowledge, Vol: 4 num 1 (2018): 47–54, https://doi.org/10.1016/j.jik.2017.10.004.

<sup>&</sup>lt;sup>9</sup> Ahmed Al-Imarah and Robinn Shields, "MOOCs, disruptive innovation and the future of higher education: A conceptual analysis", Innovations in Education and Teaching International Vol: 56 issue 3 (2018): 258–269, https://doi.org/10.1080/14703297.2018.1443828.

<sup>&</sup>lt;sup>10</sup> Eleni Giannopoulou; Pierre-Jean Barlatier and Julien Pénin, "Same but different? Research and technology organizations, universities and the innovation activities of firms", Research Policy Vol: 4 issue 1 (2018): 223–233, https://doi.org/10.1016/j.respol.2018.08.008.

<sup>&</sup>lt;sup>11</sup> Susana Yáñez; Ángel Uruburu; Ana Moreno and Julio Lumbreras, "The sustainability report as an essential tool for the holistic and strategic vision of higher education institutions", Journal of Cleaner Production vol: 207, no. 1 (2018): 57–66, https://doi.org/10.1016/j.jclepro.2018.09.171.

<sup>&</sup>lt;sup>12</sup> Valeria Vargas Ruiz; Rebecca Lawthom; Alicia Prowse; Sally Randles and Konstantinos Tzoulas, "Sustainable development stakeholder networks for organisational change in higher education institutions: A case study from the UK", Journal of Cleaner Production Vol: 208 (2018): 470–478, https://doi.org/10.1016/j.jclepro.2018.10.078.

<sup>&</sup>lt;sup>13</sup> Paola Giuri; Federico Munari; Alessandra Scandura and Laura Toschi, "The strategic orientation of universities in knowledge transfer activities", Technological Forecasting and Social Change Vol: 138 (2018): 261–278, https://doi.org/10.1016/j.techfore.2018.09.030.

<sup>&</sup>lt;sup>14</sup> Vitaliy Omelyanenko; Inna Semenets-Orlova; Olena Khomeriki; Lyudmyla Lyasota and Yuliia Medviedieva, "Technology transfer management culture (education-based approach)", Problems and Perspectives in Management Vol: 16 num 3 (2019): 454–463, http://dx.doi.org/10.21511/ppm.16(3).2018.36.

Schönherrand, and Stacherl analyzed to what extent sustainability assessment tools are capable of measuring the impacts that HEIs have on sustainable development<sup>15</sup>. The team of authors, led by editors Bryan, and Clegg, has explored the methodological and applied aspects of innovative assessment in higher education<sup>16</sup>.

However, the scientific problem of formalization and statistical evaluation of the structure of innovation potential of higher education institutions remains insufficiently studied in innovation management, despite the completeness of the studies conducted by the above-mentioned authors.

The main purpose of the article is to improve the innovation management of HEIs, taking into account the peculiarities of formalizing the structure of innovation potential, rating, and statistical evaluation.

# Methodology

Higher education is one of the most innovative areas of social development. HEIs produce new ideas and technological solutions primarily through private and state investment in human capital, which provides long-term social development based on the knowledge economy. Therefore, managing the innovation potential of HEIs is relevant for research. It should also be noted that these processes are significantly different, depending on the economic development of the country. Our research interests include Ukraine as a European country with a transitive economy. In Ukraine, in the 2018-2019 academic year, educational services were provided by 289 HEIs – universities, academies, and institutes<sup>17</sup>. Pedagogical HEIs have a special mission as they train teachers of preschool, primary, secondary, and post-secondary levels in Ukraine. Therefore, their contribution to the development of human capital in Ukraine can be considered the most significant of all HEIs. That is why, in the context of our study, we will analyze the effectiveness of innovative potential management of pedagogical HEIs, of which there are 20 in Ukraine (Table 1).

| HEI  | Abbreviations<br>of HEIs | Legal addresses  | The<br>Number<br>of<br>Enrolled<br>Students<br>( <i>NES</i> ) |
|--|--------------------------|--|---|
| Berdyansk State Pedagogical<br>University                    | BSPU                     | 4, Schmidt Str., Berdiansk, Zaporizhia region, Ukraine, 71100    | 2177  |
| Bogdan Khmelnitsky Melitopol<br>State Pedagogical University | BKMSPU                   | 20, Hetmanska Str., Melitopol, Zaporizhia region, Ukraine, 72300 | 1757  |
| Borys Grinchenko Kyiv<br>University                          | BGKU                     | 18/2, Bulvarno-Kudriavska Str.,<br>Kyiv, Ukraine, 04053          | 3105  |
| Donbas State Pedagogical                                     | DSPU                     | 19, H. Batiuk Str., Sloviansk,                                   | 1475  |

<sup>&</sup>lt;sup>15</sup> Florian Findler, Schönherrand Norma, and Stacherl Barbara, "Assessing the impacts of higher education institutions on sustainable development – An analysis of tools and indicators", Sustainability Vol: 11 num 1 (2019): 1–19, https://doi.org/10.3390/su11010059.

<sup>&</sup>lt;sup>16</sup> Cordelia Bryan and Karen Clegg (eds.), Innovative Assessment in Higher Education: A Handbook for Academic Practitioners (New York: Routledge, 2019), 256.

<sup>&</sup>lt;sup>17</sup> Services search entrants 2010-2019, "Ranking lists 2019", https://abit-poisk.org.ua/rate-review (accessed June 28, 2020).

DR. OKSANA V. BRASLAVSKA / DR. OKSANA H. PENKOVA / PH. D. IVAN I. PLETS / PH. D. TARAS Y. SUS / PH. D. NATALIIA V. BILOSHKURSKA / PH. D. MYKOLA V. BILOSHKURSKYI

| University   |         | Donetsk region, Ukraine, 84116  |      |
|--|---------|---|------|
| Drohobych Ivan Franko State<br>Pedagogical University                            | DIFSPU  | 24, Ivan Franko Str., Drohobych,<br>Lviv region, Ukraine, 82100           | 1848 |
| Hryhorii Skovoroda Pereiaslav-<br>Khmelnytskyi State<br>Pedagogical University   | HSPKSPU | 30, Sukhomlynskyi Str.,<br>Pereiaslav, Kyiv region, Ukraine,<br>08401     | 2388 |
| H. S. Skovoroda Kharkiv<br>National Pedagogical<br>University                    | HSSKNPU | 2, Valentynivska Str., Kharkiv,<br>Ukraine, 61000                         | 2111 |
| Khmelnytskyi Humanities and Pedagogical Academy                                  | КНРА    | 139, Proskurivskoho Pidpillia Str.,<br>Khmelnytskyi, Ukraine, 29013       | 646  |
| Kryvyi Rih State Pedagogical<br>University                                       | KRSPU   | 54, Gagarin Ave., Kryvyi Rih,<br>Dnipropetrovsk region, Ukraine,<br>50086 | 1532 |
| NationalPedagogicalDragomanov University   | NPDU    | 9, Pyrohov Str., Kyiv, Ukraine, 01601                                     | 4504 |
| Oleksandr Dovzhenko Hlukhiv<br>National Pedagogical<br>University                | ODHNPU  | 24, Kyievo-Moskovska Str.,<br>Hlukhiv, Sumy region, Ukraine,<br>41400     | 1079 |
| Pavlo Tychyna Uman State<br>Pedagogical University                               | PTUSPU  | 2 Sadova Str., Uman, Cherkassy region, Ukraine, 20300                     | 4280 |
| Poltava V. G. Korolenko<br>National Pedagogical<br>University                    | PKKNPU  | 2, Ostrohradskyi Str., Poltava,<br>Ukraine, 36003                         | 2451 |
| South Ukrainian National<br>Pedagogical University named<br>after K. D. Ushynsky | SUNOUU  | 26, Staroportofrankivska Str.,<br>Odesa, Ukraine, 65020                   | 1993 |
| Sumy State Pedagogical<br>University named after<br>A. S. Makarenko              | SSPUM   | 87, Romenska Str., Sumy,<br>Ukraine, 40002                                | 1774 |
| T. H. Shevchenko National<br>University "Chernihiv<br>Collegium"                 | THSNUCC | 53, Hetman Polubotok Str.,<br>Chernihiv, Ukraine, 14013                   | 1319 |
| Ternopil Volodymyr Hnatiuk<br>National Pedagogical<br>University                 | TVHNPU  | 2, Maxksym Kryvonis Str.<br>Ternopil, Ukraine, 46027                      | 2258 |
| Ukrainian Engineering and Pedagogical Academy                                    | UEPA    | 16, Universytetska Str., Kharkiv, Ukraine, 61003                          | 1326 |
| Vinnytsia Mykhailo<br>Kotsiubynskyi State<br>Pedagogical University              | VMKSPU  | 32, Ostrozkyi Str., Vinnytsia,<br>Ukraine, 21100                          | 2288 |
| Volodymyr Vynnychenko<br>Central Ukrainian State<br>Pedagogical University       | VVCUSPU | 1, Shevchenko Str.,<br>Kropyvnytskyi, Ukraine, 25006                      | 2296 |

| Table | 1 |
|-------|---|
|-------|---|

Ukrainian Pedagogical HEIs that recruited students in 2018 Sources: official websites of Ukrainian Pedagogical HEIs<sup>18</sup>.

<sup>&</sup>lt;sup>18</sup> Berdyansk State Pedagogical University, "Maine page", http://www.bdpu.org (accessed June 28, 2020); Bogdan Khmelnitsky Melitopol State Pedagogical University, "Maine page", http://www.mdpu.org.ua (accessed June 28, 2020); Borys Grinchenko Kyiv University, "Maine page", http://kubg.edu.ua (accessed June 28, 2020); Donbas State Pedagogical University, "Maine page", http://www.slavdpu.dn.ua (accessed June 28, 2020); Drohobych Ivan Franko State Pedagogical University, "Maine page", http://dspu.edu.ua (accessed June 28. 2020); Pedagogical H. S. Skovoroda Kharkiv National University, "Maine page", http://www.pu.ac.kharkov.ua (accessed June 28, 2020); Hryhorii Skovoroda Pereiaslav-Khmelnytskyi State Pedagogical University, "Maine page", http://www.phdpu.edu.ua (accessed DR. OKSANA V. BRASLAVSKA / DR. OKSANA H. PENKOVA / PH. D. IVAN I. PLETS / PH. D. TARAS Y. SUS / PH. D. NATALIIA V. BILOSHKURSKA / PH. D. MYKOLA V. BILOSHKURSKYI

In Table 1, pedagogical HEIs are alphabetically listed, their legal addresses, the number of students enrolled, and sources of official information. Territorially they are located in 16 regions, including 2 in the capital of Ukraine, 2 in Zaporizhia, Sumy, and Kharkiv regions. In total, 42.6 thousand students are enrolled in pedagogical HEIs in 2018, more than half of whom have chosen to study at Kyiv (NPDU and BGKU), Kyiv region (HSPKSPU), Cherkasy region (PTUSPU), Kharkiv (HSSKNPU and UEPA), and Zaporizhia region (BSPU and BKMSPU).

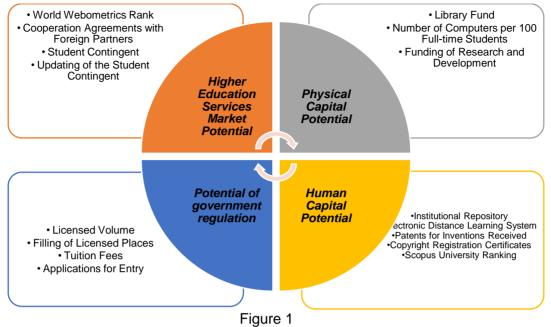
Speaking about the potential of innovative HEIs, should thoroughly investigate the possibility of formalizing its components. The formalization process is to quantify those components of innovation potential that can be quantified. Based on empirical analysis, 16 indicators of innovation potential have been identified and quantified. These indicators have been able to generate and quantify, based solely on official, freely available sources of information. They can be grouped into 4 components of the HEIs innovation potential: physical capital potential, human capital potential, potential of government regulation, and higher education services market potential (Fig. 1).

Let us dwell on each component of the higher education institution's innovation potential, as shown in Fig. 1. It should be emphasized that physical capital potential and human capital potential interpret the internal environment of the organization, but potential of government regulation and higher education services market potential interpret the external environment of the organization.

The physical capital potential is formed through investments in fixed and intangible assets that are intended for direct multi-use educational and research activities. Therefore, we understand the library fund, the collection of computer hardware and the necessary software in educational and scientific activities, as well as the funding of research and development as parts of the physical capital potential of a higher education institution.

<sup>28, 2020);</sup> Khmelnytskyi Humanities and Pedagogical Academy, "Maine page", June http://www.kgpa.km.ua (accessed June 28, 2020); Kryvyi Rih State Pedagogical University, "Maine page", https://kdpu.edu.ua (accessed June 28, 2020); National Pedagogical Dragomanov University, "Maine page", http://www.npu.edu.ua (accessed June 28, 2020); Oleksandr Dovzhenko Hlukhiv National Pedagogical University, "Maine page", http://gnpu.edu.ua (accessed June 28, 2020); Pavlo Tychyna Uman State Pedagogical University, "Maine page", https://udpu.org.ua (accessed June 28, 2020); Poltava V. G. Korolenko National Pedagogical University, "Maine page", http://pnpu.edu.ua (accessed June 28, 2020); South Ukrainian National Pedagogical University named after K. D. Ushynsky, "Maine page", http://www.pdpu.edu.ua (accessed June 28, 2020); Sumy State Pedagogical University named after A. S. Makarenko, "Maine page", http://www.sspu.sumy.ua (accessed June 28, 2020); T. H. Shevchenko National University "Chernihiv Collegium", "Maine page", http://chnpu.edu.ua (accessed June 28, 2020); Ternopil Volodymyr Hnatiuk National Pedagogical University, "Maine page", http://www.tnpu.edu.ua (accessed June 28, 2020); Ukrainian Engineering and Pedagogical Academy, "Maine page", http://www.uipa.edu.ua (accessed June 28, 2020); Vinnytsia Mykhailo Kotsiubynskyi State Pedagogical University, "Maine page", http://www.vspu.edu.ua (accessed June 28, 2020); Volodymyr Vynnychenko Central Ukrainian State Pedagogical University, "Maine page", https://www.cuspu.edu.ua (accessed June 28, 2020).

DR. OKSANA V. BRASLAVSKA / DR. OKSANA H. PENKOVA / PH. D. IVAN I. PLETS / PH. D. TARAS Y. SUS / PH. D. NATALIIA V. BILOSHKURSKA / PH. D. MYKOLA V. BILOSHKURSKYI



Management of the higher education institutions innovative potential: formalization and evaluation pág. 631

Functional structure of the innovation potential of higher education institution Sources: author's own interpretation.

The human capital potential is interpreted primarily as the results of the intellectual work of the teaching staff of higher education institutions, their protection, and preservation for the development of education and science. Given this understanding of human capital potential, important areas of the teaching staff activity are working with the institutional repository and electronic distance learning system, copyright protection and patenting of inventions, as well as the publication of research in leading scientific journals, in particular, those indexed in Scopus.

Potential of government regulation is the third component of the higher education institution's innovation potential. The content of this component of the higher education institution's innovation potential lies in the benefits that it receives from the legality of its activities. Here we single out-licensing of educational programs and obtaining licensed places for training (with their filling), financing of the contractual form of training and the volume of applications submitted by applicants for entry.

Higher education services market potential includes the competitive advantages of higher education institution as a result of brand positioning, promotion of educational services, career guidance, stakeholder engagement, etc. At the same time, the adaptation behavior of HEIs in the conditions of a competitive market of higher education services regulated by the state is important for the formation of economic security<sup>19</sup>. Therefore, we will provide the characteristic and methodological support for formalizing the components of the innovation potential of HEIs.

<sup>&</sup>lt;sup>19</sup> Biloshkurska Nataliia, "Adaptive behavior models and their role in formation of enterprise economic security", Actual Problems of Economics Vol: 114 (2010): 101–105; Biloshkurska Nataliia, Biloshkurskyi Mykola, and Omelyanenko Vitaliy, "Evaluation of Ukrainian industry innovative development with a technological progress parameter", Scientific Bulletin of Polissia Vol: 1 part 2 (2018): 23–28, https://doi.org/10.25140/2410-9576-2018-2-1(13)-23-28.

DR. OKSANA V. BRASLAVSKA / DR. OKSANA H. PENKOVA / PH. D. IVAN I. PLETS / PH. D. TARAS Y. SUS / PH. D. NATALIIA V. BILOSHKURSKA / PH. D. MYKOLA V. BILOSHKURSKYI

1. Physical capital potential:

1.1. Library Fund (copies of books, including electronic ones, per 1 student) – LF; 1.2. Number of Computers per 100 full-time students – NC;

1.3. The Funding of Research and Development, thousand UAH – FRD;

2. Human capital potential:

2.1. Documents Downloaded to Institutional Repository (units per 1 full-time lecturer) – *DDIR*;

2.2. The Share of Disciplines Placed in the Electronic Distance Learning System, % - EDLS;

2.3. Number of Patents for Inventions received in 2018 - NPI;

2.4. Number of Copyright Registration Certificates received in 2018 – NCRC;

2.5. Scopus University Ranking – SUR<sup>20</sup>;

3. Potential outcomes of government regulation:

3.1. Licensed Volume – number of places for entry under the Ministry's license –

LV;

3.2. Filling of Licensed Places (ratio of the number of students enrolled in the first year to the licensed volume), % - FLP;

3.3. Tuition Fees (first year bachelor, full time), UAH - TF;

3.4. The Total Number of Applications for Entry – NAE;

4. Potential of the higher education services market condition:

4.1. World Webometrics Rank – WWR<sup>21</sup>;

4.2. The Total Number of Cooperation Agreements with Foreign Partners – NCAF;

4.3. Student Contingent (total number of students who study in higher education institution), persons – SC;

4.4. Updating of the Student Contingent (ratio of enrolled students in the first year to the Student Contingent), % - USC.

All the proposed indicators, with the exception of tuition fees, are stimulants, which means that their growth increases the efficiency of managing innovative potential. Tuition fees are a disincentive, so a reduction in its volume is considered positive. Let's carry out the necessary calculations of the proposed indicators for the group studied Ukrainian pedagogical HEIs and form Table 2.

| HEIs   | ΓF        | NC       | FRD        | DDIR     | EDLS    | NPI | NCRC | SUR     | ۲N        | FLP      | ΤF        | NAE       | WWR       | NCAF    | SC   | usc      |
|--------|-----------|----------|------------|----------|---------|-----|------|---------|-----------|----------|-----------|-----------|-----------|---------|------|----------|
| BSPU   | 49.<br>2  | 15<br>.3 | 1284.<br>6 | 0        | 60      | 0   | 0    | 94      | 1139<br>3 | 19<br>.1 | 1040<br>0 | 2486      | 1175<br>0 | 12<br>5 | 5537 | 39<br>.3 |
| BKMSPU | 98.<br>4  | 12<br>.4 | 1995.<br>3 | 13<br>.2 | 10<br>0 | 3   | 71   | 14<br>0 | 4655      | 37<br>.7 | 1000<br>0 | 4805      | 1019<br>0 | 42      | 4166 | 42<br>.2 |
| BGKU   | 29.<br>8  | 13<br>.1 | 2300.<br>0 | 23<br>.6 | 80      | 0   | 57   | 13<br>9 | 5187      | 59<br>.9 | 2000<br>0 | 1835<br>2 | 5974      | 71      | 9043 | 34<br>.3 |
| DSPU   | 151<br>.0 | 18<br>.4 | 76.7       | 0        | 70      | 0   | 1    | 12<br>7 | 4257      | 34<br>.6 | 1800<br>0 | 3260      | 1630<br>9 | 25      | 3776 | 39<br>.1 |
| DIFSPU | 146<br>.1 | 10<br>.0 | 2983.<br>2 | 0        | 60      | 2   | 0    | 42      | 3936      | 47<br>.0 | 1700<br>0 | 4923      | 1774<br>7 | 51      | 5024 | 36<br>.8 |

<sup>20</sup> Osvita.ua, "Scopus University Rankings 2019", http://osvita.ua/vnz/rating/64398 (accessed June 28, 2020).

DR. OKSANA V. BRASLAVSKA / DR. OKSANA H. PENKOVA / PH. D. IVAN I. PLETS / PH. D. TARAS Y. SUS / PH. D. NATALIIA V. BILOSHKURSKA / PH. D. MYKOLA V. BILOSHKURSKYI

<sup>&</sup>lt;sup>21</sup> Sergiy Kvitka; Galina Starushenko; Viktor Koval; Hanna Deforzh and Olha Prokopenko, "Marketing of Ukrainian higher educational institutions representation based on modeling of Webometrics Ranking", Marketing and Management of Innovations Vol: 3 (2019): 60–72, http://doi.org/10.21272/mmi.2019.3-05.

| HSPKSP<br>U | 103<br>.0 | 18<br>.2 | 315.5      | 2.<br>9  | 10<br>0 | 1<br>6 | 14      | 81      | 8664      | 27<br>.6 | 1346<br>0 | 7896      | 8040      | 35      | 6335      | 37<br>.7 |
|-------------|-----------|----------|------------|----------|---------|--------|---------|---------|-----------|----------|-----------|-----------|-----------|---------|-----------|----------|
| HSSKNP<br>U | 72.<br>8  | 15<br>.5 | 204.8      | 9.<br>6  | 80      | 0      | 0       | 16<br>7 | 6614      | 31<br>.9 | 1400<br>0 | 5565      | 1348<br>8 | 21      | 5340      | 39<br>.5 |
| KHPA        | 65.<br>2  | 17<br>.3 | 0          | 0        | 54      | 0      | 0       | 16<br>7 | 1627      | 39<br>.7 | 2600<br>0 | 1367      | 1938<br>5 | 14      | 1915      | 33<br>.7 |
| KRSPU       | 144<br>.9 | 6.<br>2  | 752.2      | 8.<br>7  | 50      | 0      | 0       | 91      | 3529      | 43<br>.4 | 1700<br>0 | 3512      | 9429      | 30      | 4216      | 36<br>.3 |
| NPDU        | 82.<br>8  | 15<br>.1 | 5208.<br>8 | 17<br>.7 | 10<br>0 | 2      | 0       | 10<br>5 | 1148<br>8 | 39<br>.2 | 1900<br>0 | 2413<br>3 | 4318      | 15<br>0 | 1399<br>7 | 32<br>.2 |
| ODHNPU      | 145<br>.0 | 6.<br>5  | 604.8      | 5.<br>9  | 60      | 0      | 0       | 16<br>7 | 2321      | 46<br>.5 | 1500<br>0 | 2201      | 1332<br>3 | 19      | 2482      | 43<br>.5 |
| PTUSPU      | 47.<br>9  | 11<br>.2 | 606.0      | 19<br>.8 | 10<br>0 | 1<br>4 | 12<br>3 | 11<br>6 | 1117<br>2 | 38<br>.3 | 1080<br>0 | 1048<br>3 | 1155<br>3 | 57      | 1025<br>2 | 41<br>.7 |
| PKKNPU      | 86.<br>6  | 8.<br>6  | 760.8      | 32<br>.8 | 62      | 1      | 38      | 13<br>0 | 5722      | 42<br>.8 | 1190<br>0 | 5959      | 7833      | 30      | 6462      | 37<br>.9 |
| SUNOUU      | 40.<br>8  | 11<br>.9 | 2024.<br>8 | 5.<br>2  | 90      | 1      | 55      | 51      | 4960      | 40<br>.2 | 1300<br>0 | 5884      | 1384<br>4 | 23      | 8412      | 23<br>.7 |
| SSPUM       | 205<br>.4 | 12<br>.7 | 513.8      | 20<br>.0 | 60      | 0      | 3       | 10<br>9 | 6106      | 29<br>.1 | 1040<br>0 | 4857      | 1513<br>0 | 34      | 4488      | 39<br>.5 |
| THSNUC<br>C | 146<br>.8 | 9.<br>2  | 439.6      | 8.<br>5  | 90      | 1<br>6 | 0       | 16<br>7 | 2764      | 47<br>.7 | 1410<br>0 | 3492      | 1153<br>5 | 40      | 3471      | 38<br>.0 |
| TVHNPU      | 106<br>.8 | 17<br>.8 | 1383.<br>6 | 21<br>.6 | 95      | 4      | 5       | 57      | 5810      | 38<br>.9 | 1900<br>0 | 6461      | 1141<br>4 | 47      | 8544      | 26<br>.4 |
| UEPA        | 187<br>.8 | 17<br>.7 | 1080.<br>3 | 23<br>.9 | 10<br>0 | 6<br>9 | 61      | 10<br>7 | 3335      | 39<br>.8 | 1200<br>0 | 2287      | 8284      | 33      | 5887      | 22<br>.5 |
| VMKSPU      | 101<br>.7 | 12<br>.2 | 1590.<br>2 | 10<br>.6 | 80      | 1      | 3       | 15<br>7 | 5014      | 45<br>.6 | 1400<br>0 | 7711      | 1423<br>7 | 46      | 5901      | 38<br>.8 |
| VVCUSP<br>U | 192<br>.7 | 26<br>.6 | 97.0       | 9.<br>4  | 70      | 0      | 64      | 11<br>1 | 5133      | 44<br>.7 | 1300<br>0 | 4002      | 1436<br>1 | 28      | 4519      | 50<br>.8 |

Table 2

Indicators of innovative potential of Ukrainian pedagogical HEIs (as of early 2019) Sources: official websites of Ukrainian Pedagogical HEIs

The data in Table 2 are fundamental to the statistical evaluation of the effectiveness of managing the innovation potential of HEIs. We have thoroughly investigated the components of the higher education institution's innovation potential and implemented solutions to the problem of their formalization. This made it possible to quantify the main components of the innovation potential by calculating the 16 indicators listed above. It should be noted that in the case of assessing the innovative potential of a single higher education institution, it is sufficient to calculate the proposed indicators in dynamics for a few years and to draw conclusions. If the task is to assess the innovative potential of a group of HEIs (see Tables 1 and 2), it is necessary to use complex analytical tools for statistical evaluation<sup>22</sup>.

<sup>&</sup>lt;sup>22</sup> Nataliia Biloshkurska, "Marketing research of pricing factors in a competitive market", Marketing and Management of Innovations Vol: 1 (2015): 24-31; Nataliia Biloshkurska; Mykola Biloshkurskyi and Ludmyla Chvertko, "Influence of the security market condition on the collective investment development", Scientific Bulletin of Polissia Vol: 3 part 2 (2017): 138-142, https://doi.org/10.25140/2410-9576-2017-2-3(11)-138-142; Mykola Nataliia Biloshkurska: Biloshkurskyi and Roman Kravchenko, "Marketing analysis of the strategic competitiveness of regional establishments of higher education", Economies' Horizons Vol: 2 (2017): 25-30, https://doi.org/10.31499/2616-5236.2(3).2017.128097; Olha Prokopenko; Natalija Biloshkurska; Mykola Biloshkurskyi and Vitaliy Omelyanenko, "The role of banks in national innovation system: general strategical analytics", Financial and Credit Activity – Problems of Theory and Practice, Vol: 17 num 1 (2019): 380-394, https://doi.org/10.18371/fcaptp.v3i30.179455.

DR. OKSANA V. BRASLAVSKA / DR. OKSANA H. PENKOVA / PH. D. IVAN I. PLETS / PH. D. TARAS Y. SUS / PH. D. NATALIIA V. BILOSHKURSKA / PH. D. MYKOLA V. BILOSHKURSKYI

The sum of places method. Given the data in Table 2, it is possible to rank investigated HEIs by the level of innovation potential management using the sum of places method. It is advisable to apply this method to benchmarking, for example, group of HEIs with a large number of indicators without giving them priority and importance. First, we define a stimulant or disincentives is an indicator. For each educational institution, by ranking, we determine the place by the numerical value of this indicator. The first place is occupied by the institution with the best indicator value, the last place is taken by the institution with the worst indicator value. In the final stage, we summarize all the places that are assigned to each higher education institution. Ranking of HEIs is based on the principle of minimum:

$$\sum_{i=1}^{n} P_{ii} \to \min, \tag{1}$$

where  $P_{ij}$  is the place of *i*-th higher education institution by *j*-th indicator,  $j = \overline{1; m}$ .

Based on equation (1), the first ranked place will be occupied by the higher education institution with the lowest sum of places, and the last ranking place will be taken by the higher education institution with the largest sum of places. This complex method of comparative analysis is available for use in retrospect, but the results obtained cannot be used in strategic management.

In order to solve the problem of strategic management of the higher education institution's innovation potential, it is necessary to use the methodological apparatus of correlation and regression analysis. Within the framework of correlation and regression analysis, it is possible to solve the strategic problem of innovative potential influence on the development of HEIs. To this end, all 16 indicators of innovation potential (see Table 2) should be taken as predictor variables and the number of enrolled students (*NES*) should be taken as the response variable. It is the number of enrolled students that is the most successful indicator of the development of a higher education institution, as it expresses the results of all areas of its activity and notifies the development for at least 4 coming years.

Correlation Analysis. Multicollinearity Test. Procedurally, correlation analysis is performed by constructing a correlation matrix with the application of statistical data processing software (e.g. Excel), which places paired correlation coefficients between all predictor variables. Using the pair correlation coefficients, a test for the presence of multicollinearity is performed. Determine the presence or absence of multicollinearity between the predictor variable of the model by paired correlation coefficients. We must determine the criterion according to which we decide on the absence or presence of multicollinearity. The predictor variables without multicollinearity will be introduced into the multifactorial model. The main feature of multicollinearity between the predictor variables is the significant value of the paired correlation coefficient, which signals a stochastic high-density relationship. The significance or reliability of this relationship is decided on the basis of the observed F-test, calculated by the equation:

$$F = \frac{R^2}{1 - R^2} \cdot \frac{n - m - 1}{m},$$
 (2)

where R is the correlation coefficient; *n* is the number of values of the observed indicators; *m* is the number of predictive variables in the model.

The observed F-test value is compared with the critical value calculated for the significance level  $\alpha = 0.05$  and the degrees of freedom  $k_1 = m \& k_2 = n - m - 1$ . In our case,  $k_1 = 1$  and  $k_2 = 20 - 1 - 1 = 18$ . Using the Excel statistical function "F.INV", we find the critical value of the F-test: F.INV(0.95;1;18) = 4.41. Therefore, all values of the paired correlation coefficient for which the observed F-test values will be less than 4.41 will indicate a statistically insignificant relationship between the predictor variables that will be introduced into the model, and therefore we can assume that there is no multicollinearity between them. Find the maximum value of the correlation coefficient pair for which will be implemented this requirement, solving equations with one unknown:

$$4.41 = \frac{R^2}{1 - R^2} \cdot \frac{20 - 1 - 1}{1} = \frac{18R^2}{1 - R^2};$$
  

$$18R^2 = 4.41(1 - R^2); \ 18R^2 = 4.41 - 4.41R^2;$$
  

$$22.41R^2 = 4.41; \ R^2 = 0.197;$$
  

$$R = \pm \sqrt{0.197} = \pm 0.444.$$
(3)

Consequently, no multicollinearity between the predictor variable considers when executed condition:

$$R \in [-0.444; 0.444]. \tag{4}$$

Regression Analysis. Regression analysis is realized through the introduction of predictor variables between which there is no multicollinearity into the multiple linear regression model. Procedurally, the main task of regression analysis is to calculate regression coefficients (regression equation parameters) using statistical data processing software (e.g. Excel) using the general equation:

$$y = \beta_0 + \beta_1 X_1 + \beta_2 X_2 + \ldots + \beta_i X_i + \varepsilon,$$

where *y* is the response variable;

 $X_1, X_2, ..., X_i$  are the predictor variables,  $i = \overline{1; n}$ ;

 $\beta_1, \beta_2, ..., \beta_i$  are the regression coefficients (parameters) of a multiple linear regression model which show how many units change response variable, with the growth of corresponding *i*-th predictor variable to 1 unit;

 $\beta_0$  is the intercept;

 $\epsilon$  is the error term or disturbance term.

The last indicator to be calculated in the study of the statistical impact of innovation potential on the higher education institution development will be the elasticity coefficient. The elasticity coefficient is, in essence, a percentage change in the response variable with a predictor variable increase of 1%.

It is also necessary to calculate the elasticity coefficient  $(E_{(X_i)})$  of the response variable by the *i*-th predictor variable to the equation:

$$E_{(X_i)} = \beta_i \frac{\overline{X_i}}{y(\overline{X_i})}$$

where  $\beta_i$  is a regression coefficient that shows how many units the response variable changes as the *i*-th predictor variable increases by 1 unit;

 $\overline{X_i}$  is the average of the *i*-th predictor variable;

 $y(\overline{X_i})$  – is the value of the response variable, calculated by the regression equation (see equation (5) in which takes the average value of the *i*-th predictor variable, with those remaining predictor variables that do not change.

# Results

According to the table 2, using the equation (1), we rank the studied HEIs innovation potential management ranking by the sum of places (Table 3).

| HEIS    | ΓĿ | NC | FRD | DDIR | EDLS | IN | NCRC | SUR     | ۲V | FLP | ΤF | NAE | WWR | NCAF | sc | nsc | Sum of<br>places | Rank |
|---------|----|----|-----|------|------|----|------|---------|----|-----|----|-----|-----|------|----|-----|------------------|------|
| BSPU    | 17 | 8  | 8   | 17   | 7    | 8  | 12   | 6       | 2  | 20  | 2  | 17  | 11  | 2    | 10 | 6   | 153              | 12   |
| BKMSPU  | 12 | 12 | 5   | 8    | 1    | 5  | 2    | 15      | 13 | 15  | 1  | 12  | 7   | 8    | 16 | 3   | 135              | 8    |
| BGKU    | 20 | 10 | 3   | 3    | 4    | 8  | 5    | 14      | 9  | 1   | 14 | 2   | 2   | 3    | 3  | 14  | 115              | 3    |
| DSPU    | 4  | 2  | 19  | 17   | 5    | 8  | 11   | 12      | 14 | 16  | 12 | 16  | 18  | 15   | 17 | 7   | 193              | 18   |
| DIFSPU  | 6  | 16 | 2   | 17   | 7    | 6  | 12   | 1       | 15 | 3   | 11 | 10  | 19  | 5    | 12 | 12  | 154              | 13   |
| HSPKSPU | 10 | 3  | 16  | 16   | 1    | 2  | 8    | 4       | 4  | 19  | 7  | 4   | 4   | 10   | 7  | 11  | 126              | 5    |
| HSSKNPU | 15 | 7  | 17  | 10   | 4    | 8  | 12   | 17      | 5  | 17  | 8  | 9   | 13  | 17   | 11 | 5   | 175              | 16   |
| KHPA    | 16 | 6  | 20  | 17   | 8    | 8  | 12   | 17      | 20 | 11  | 15 | 20  | 20  | 19   | 20 | 15  | 244              | 20   |
| KRSPU   | 8  | 20 | 11  | 12   | 9    | 8  | 12   | 5       | 16 | 7   | 11 | 14  | 6   | 13   | 15 | 13  | 180              | 17   |
| NPDU    | 14 | 9  | 1   | 7    | 1    | 6  | 12   | 7       | 1  | 12  | 13 | 1   | 1   | 1    | 1  | 16  | 103              | 1    |
| ODHNPU  | 7  | 19 | 13  | 14   | 7    | 8  | 12   | 17      | 19 | 4   | 10 | 19  | 12  | 18   | 19 | 2   | 200              | 19   |
| PTUSPU  | 18 | 15 | 12  | 6    | 1    | 3  | 1    | 11      | 3  | 14  | 3  | 3   | 10  | 4    | 2  | 4   | 110              | 2    |
| PKKNPU  | 13 | 18 | 10  | 1    | 6    | 7  | 7    | 13      | 8  | 8   | 4  | 7   | 3   | 13   | 6  | 10  | 134              | 7    |
| SUNOUU  | 19 | 14 | 4   | 15   | 3    | 7  | 6    | 2       | 12 | 9   | 6  | 8   | 14  | 16   | 5  | 18  | 158              | 14   |
| SSPUM   | 1  | 11 | 14  | 5    | 7    | 8  | 10   | 9       | 6  | 18  | 2  | 11  | 17  | 11   | 14 | 5   | 149              | 11   |
| THSNUCC | 5  | 17 | 15  | 13   | 3    | 2  | 12   | 17      | 18 | 2   | 9  | 15  | 9   | 9    | 18 | 9   | 173              | 15   |
| TVHNPU  | 9  | 4  | 7   | 4    | 2    | 4  | 9    | 3       | 7  | 13  | 13 | 6   | 8   | 6    | 4  | 17  | 116              | 4    |
| UEPA    | 3  | 5  | 9   | 2    | 1    | 1  | 4    | 8       | 17 | 10  | 5  | 18  | 5   | 12   | 9  | 19  | 128              | 6    |
| VMKSPU  | 11 | 13 | 6   | 9    | 4    | 7  | 10   | 16      | 11 | 5   | 8  | 5   | 15  | 7    | 8  | 8   | 143              | 10   |
| VVCUSPU | 2  | 1  | 18  | 11   | 5    | 8  | 3    | 10<br>— | 10 | 6   | 6  | 13  | 16  | 14   | 13 | 1   | 137              | 9    |

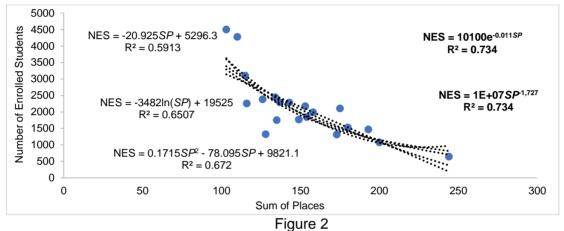
Table 3

Ukrainian pedagogical HEIs innovation potential management ranking by the sum of places (as of early 2019) Source: calculated by the authors

As can be seen from Table 3, NPDU scored the smallest amount of places (103), which ranked highest in the innovation potential ranking. PTUSPU with a sum of places 110 and BGKU with a sum of places 115 are among the TOP 3 best HEIs innovation potential. Group's outsiders in terms of innovative potential management are the following three Ukrainian Pedagogical HEIs: DSPU with a sum of places 193, ODHNPU with a sum of places 200, and KHPA with a sum of places 244.

Therefore, the total values obtained can be interpreted as the level of Ukrainian pedagogical HEIs innovation potential management, according to the sum of places method. As noted, the number of enrolled students can be interpreted as the development level of Ukrainian pedagogical HEIs.

Let us evaluate the impact of innovation potential on the HEIs development. For this, it is necessary to construct a graph where we take the number of enrolled students as the dependent variable, and the sum of places in terms of innovative potential obtained by HEIs as the independent variable (Fig. 2).



Functional structure of the innovation potential of higher education institution Source: calculated by the authors

In the graph illustrated in Fig. 2, we have also constructed 5 trend lines with corresponding equations and approximation levels. All these trend models are characterized by high levels of approximation ( $R^2 > 0.5$ ), which suggests they reliable. All of them illustrate the inverse relationship between the number of enrolled students and the sum of places that HEIs received according to Table 2. The interpretation of the linear trend equation is as follows: with the increase of the sum of places by 1 unit, the number of enrolled students decreased by 21 persons. The interpretation of the equation of power trend is as follows: with the increase of the sum of places by 1%, the number of enrolled students decreased by 1.73%.

However, this is a retrospective analysis based on factual reporting. Its results only give a vision of the situation at the beginning of 2019. But they do not provide an opportunity to assess trends in the development of innovation potential indicators, as well as to explore their complex impact on the development of Ukrainian pedagogical HEIs. Our study, which is to improve management of the higher education institution's innovative potential, requires a strategic approach and prospective analysis. It was used in the study of correlation and linear multivariate regression analysis satisfies the condition of strategic management. First, we implement regression analysis in the statistical evaluation of the management of higher education institution's innovative potential. Correlation analysis is performed using "Data Analysis" and selecting "Correlation" in Excel.

It is necessary to choose an array of data with indicators that we plan to use the predictor variables in a linear multivariate regression model. The result is a correlation matrix, which is a square matrix of size  $m \times m$ , where m is the number of indicators.

The resulting correlation matrix (Table 4) is used to test for multicollinearity between the indicators that are to be introduced into the linear multivariate regression model.

| Indicator | LF    | NC    | EDN   | פוחח  |       | NDI   | NCRC  | SUD    | IV    | FLP   | TF    | NAE   | WWR    |       | 50    | usc |
|-----------|-------|-------|-------|-------|-------|-------|-------|--------|-------|-------|-------|-------|--------|-------|-------|-----|
| S         |       | NO    | IND   | DDIN  | LDLS  | MET   | NCRO  | 301    | LV    | 1 6   |       | NAL   | ** **/ | NCAI  | 30    | 030 |
| LF        | 1     |       |       |       |       |       |       |        |       |       |       |       |        |       |       |     |
| NC        | D.151 | 1     |       |       |       |       |       |        |       |       |       |       |        |       |       |     |
| FRD       | 0.272 | 0.160 | 1     |       |       |       |       |        |       |       |       |       |        |       |       |     |
| DDIR      | 0.011 | 0.115 | 0.167 | 1     |       |       |       |        |       |       |       |       |        |       |       |     |
| EDLS      | 0.212 | 0.230 | 0.309 | 0.309 | 1     |       |       |        |       |       |       |       |        |       |       |     |
|           |       | 0.158 |       |       | -     | 1     |       |        |       |       |       |       |        |       |       |     |
| NCRC      | 0.216 | D.116 | 0.026 | 0.432 | 0.466 | 0.313 | 1     |        |       |       |       |       |        |       |       |     |
| SUR       | 0.041 | 0.114 | 0.351 | 0.055 | 0.111 | 0.063 | 0.064 | 1      |       |       |       |       |        |       |       |     |
| LV        | 0.422 | D.167 | 0.345 | 0.152 | 0.357 | 0.093 | 0.203 | 0.281  | 1     |       |       |       |        |       |       |     |
|           | 0.012 | 0.282 | 0.223 | 0.275 | 0.024 | 0.024 | D.193 | 0.203  | 0.524 | 1     |       |       |        |       |       |     |
| TF        | 0.187 | D.116 | 0.152 | 0.219 | 0.236 | 0.237 | 0.402 | 0.094  | 0.332 | 0.381 | 1     |       |        |       |       |     |
| NAE       | 0.423 | 0.003 | 0.730 | 0.398 | 0.436 | 0.139 | D.159 | ·0.073 | 0.546 | 0.273 | 0.216 | 1     |        |       |       |     |
| WWR       | 0.227 | 0.120 | 0.427 | 0.602 | 0.499 | 0.288 | 0.250 | 0.061  | 0.429 | 0.119 | 0.178 | 0.632 | 1      |       |       |     |
| NCAF      | 0.347 | 0.033 | 0.723 | 0.099 | 0.219 | 0.083 | 0.067 | 0.207  | 0.735 | 0.181 | 0.003 | 0.662 | 0.496  | 1     |       |     |
| SC        | 0.466 | 0.057 | 0.689 | 0.474 | 0.582 | 0.046 | 0.327 | 0.376  | 0.702 | 0.059 | 0.001 | 0.860 | 0.622  | 0.657 | 1     |     |
| USC       | 0.209 | 0.052 | 0.343 | 0.218 | 0.335 | 0.460 | 0.049 | 0.413  | 0.091 | 0.046 | 0.276 | 0.145 | 0.225  | 0.078 | 0.370 | 1   |

Table 4

Correlation matrix of indicators introduced in the model of the impact of innovation potential on the Ukrainian pedagogical HEIs development Source: calculated by the authors

The pair correlation coefficients reported in Table 4 are tested for multicollinearity according to equation (4). Bold is a pair correlation coefficient that accurately informs the strong correlation between the indicators. That multicollinearity between these indicators necessarily present. After excluding half of the indicators (number of computers per 100 full-time students, the share of disciplines placed in the electronic distance learning system, number of patents for inventions received in 2018, licensed volume, the total number of applications for entry, World Webometrics Rank, the total number of cooperation agreements with foreign partners and student contingent) and re-using "Data Analysis" and selecting "Correlation" in Excel, we obtain a new correlation matrix (Table 5).

| Indicators | LF     | FRD    | DDIR   | NCRC   | SUR   | FLP    | TF     | USC |
|------------|--------|--------|--------|--------|-------|--------|--------|-----|
| LF         | 1      |        |        |        |       |        |        |     |
| FRD        | -0.272 | 1      |        |        |       |        |        |     |
| DDIR       | -0.011 | 0.167  | 1      |        |       |        |        |     |
| NCRC       | -0.216 | -0.026 | 0.432  | 1      |       |        |        |     |
| SUR        | -0.041 | -0.351 | 0.055  | -0.064 | 1     |        |        |     |
| FLP        | 0.012  | 0.223  | 0.275  | 0.193  | 0.203 | 1      |        |     |
| TF         | -0.187 | 0.152  | -0.219 | -0.402 | 0.094 | 0.381  | 1      |     |
| USC        | 0.209  | -0.343 | -0.218 | 0.049  | 0.413 | -0.046 | -0.276 | 1   |

Table 5

Correlation matrix of indicators introduced in the model of the impact of innovation potential on the Ukrainian pedagogical HEIs development (without multicollinearity) Source: calculated by the authors

As seen from the data presented in Table 5, the pair correlation coefficients between all predictor variables do not fall into the range of -0,444 to +0.444 (see equation (4). As a result, we can conclude that there is no multicollinearity between predictor variables. Therefore, the predictor variables of the multifactor regression model of the DR. OKSANA V. BRASLAVSKA / DR. OKSANA H. PENKOVA / PH. D. IVAN I. PLETS / PH. D. TARAS Y. SUS / PH. D. NATALIIA V. BILOSHKURSKA / PH. D. MYKOLA V. BILOSHKURSKA / I

innovation potential impact on the development of Ukrainian pedagogical HEIs are library fund (*LF*), the funding of research and development (*FRD*), documents downloaded to institutional repository (*DDIR*), number of copyright registration certificates (*NCRC*), Scopus University Ranking (*SUR*), filling of licensed places (*FLP*), tuition fees (*TF*), and updating of the student contingent (*USC*).

Once the response and predictor variables have been identified and selected, we begin to implement regression analysis using "Data Analysis" and selecting "Regression" in Excel. Results of regression analysis of the innovative potential impact on the development of Ukrainian pedagogical HEIs are shown in Fig. 3.

| SUMMARY OUTPU     | Т            |                |              |             |                |             |
|-------------------|--------------|----------------|--------------|-------------|----------------|-------------|
| Regression s      | statistics   |                |              |             |                |             |
| Multiple R        | 0,86892367   |                |              |             |                |             |
| R Square          | 0.755028344  |                |              |             |                |             |
| Adjusted R Square | 0,576867139  |                |              |             |                |             |
| Standard Error    | 619,1208942  |                |              |             |                |             |
| Observations      | 20           |                |              |             |                |             |
|                   |              |                |              |             |                |             |
| ANOVA             |              |                |              |             |                |             |
|                   | df           | SS             | MS           | F           | Significance F | t           |
| Regression        | 8            | 12995441,05    | 1624430,131  | 4,237894244 | 0,015098127    | 6,329878653 |
| Residual          | 11           | 4216417,498    | 383310,6817  |             |                |             |
| Total             | 19           | 17211858,55    |              |             |                |             |
|                   | Coefficients | Standard Error | t Stat       | P-value     | Lower 95%      | Upper 95%   |
| Intercept         | 3.635685652  | 1379,222142    | 0,002636041  | 0,997943945 | -3032,011782   | 3039,283153 |
| LF                | -5,687277428 | 3,368461569    | -1,688390178 | 0,119449383 | -13,10121135   | 1,726656497 |
| FRD               | 0,389061693  | 0,144225531    | 2,69759238   | 0,020745803 |                | 0,706499947 |
| DDIR              | 47,52846249  | 19,23795221    | 2,470557259  | 0,031090673 | 5,186015158    | 89,87090983 |
| NCRC              | 6,653582697  | 5,803320761    | 1,146513     | 0,275910962 | -6,119440178   | 19,42660557 |
| SUR               | -5,350817401 | 4,821245121    | -1,109841393 | 0,290740291 | -15,96230636   | 5,260671562 |
| FLP               | -3002,67314  | 2280,740115    | -1,316534541 | 0,214765722 | -8022,548286   | 2017,202007 |
| TF                | 0,04820091   | 0,052012221    | 0,926722778  | 0,373956497 | -0,066277217   | 0,162679037 |
| USC               | 7244,667101  | 2786,530745    | 2,599887733  | 0,024698939 | 1111,554284    | 13377,77992 |

Figure 3

Results of regression analysis of the innovative potential impact on the development of Ukrainian pedagogical HEIs Source: calculated by the authors

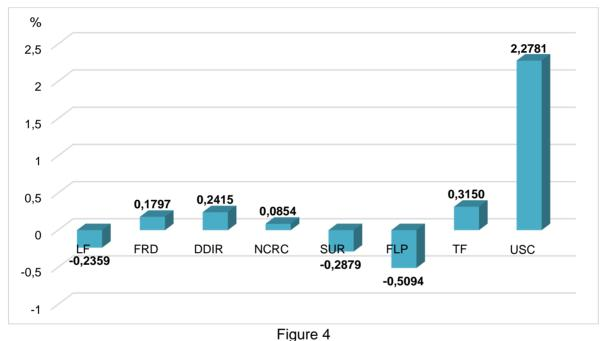
Based on the simulation results shown in Fig. 3, using the equation (5), we construct the linear multivariate regression equation:

 $NEC = 3.64 - 5.69LF + 0.39FRD + 47.53DDIR + 6.65NCRC - 5.35SUR - 3002.67FLP + 0.05TF + 7244.67USC + \epsilon.$ (7)

Analyzing the regression equation given in equation (7), we conclude that it is statistically significant and reliable because it is described by high values of statistical coefficients and criteria. So, the multiple correlation coefficient is R = 0.869, indicating a high degree of connection integrity between the number of enrolled students and 8 indicators of innovation potential.

The coefficient of multiple determination  $R^2 = 0.755$  means that the dynamics of the number of enrolled students to 75.5% driven by changes in factor characteristics, and other factors influence is 24.5%. The observed value of t-statistics 6.33 at critical 1.80 (T.INV (0.95;11) indicates the statistical significance of the multiple correlation coefficient. The observed F-test value 4.24 at critical 2.95 (F.INV(0.95;8;11) indicates a statistically significant stochastic relationship between the indicators entered in the model of the number of enrolled students.

The final stage of the statistical evaluation of the innovation potential impact on the development of Ukrainian pedagogical HEIs involves the calculation of elasticity coefficients according to the equation (6). The results are illustrated by the diagram in Fig. 4.



Elasticity coefficients of the number of enrolled students by the 8 predictor variables for Ukrainian pedagogical HEIs Source: calculated by the authors

Following the data Fig. 4, will analyze each elasticity coefficients.

1. Library fund (copies of books, including electronic ones, per 1 student) growth by 1% leads to a 0.24% drop in the number of enrolled students. The negative impact of this indicator is explained by the fact that it increased by reducing the number of students.

2. The funding of research and development growth by 1% leads to a 0.18% growth in the number of enrolled students.

3. Documents downloaded to institutional Repository (units per 1 full-time lecturer) growth by 1% leads to a 0.24% growth in the number of enrolled students.

4. The number of copyright registration certificates received in 2018 growth by 1% leads to a 0.09% growth in the number of enrolled students.

5. Scopus University Ranking growth by 1% leads to a 0.29% drop in the number of enrolled students. In our study, it was found that the most popular HEIs had a low citation rate for teaching staff in Scopus. Therefore, there is an inverse relationship between this predictor variable and the response variable.

6. Filling of licensed places (ratio of the number of students enrolled in the first year to the licensed volume) growth by 1% leads to a 0.51% drop in the number of enrolled students. The negative impact of this indicator is explained by the fact that more successful HEIs have all the necessary facilities to expand their licensing places, so their volume is much larger than that of worse HEIs.

7. Tuition fees (first year bachelor, full time) growth by 1% leads to a 0.32% growth in the number of enrolled students. The positive impact of this indicator shows the influence of the HEIs prestige to choose applicants. Families agree to a higher contract tuition fee for a more prestigious university.

8. Updating of the student contingent (ratio of enrolled students in the first year to the student contingent) growth by 1% leads to a 2.28% growth in the number of enrolled students.

The overall growth in all predictor variables by 1% leads to an increase in the number of enrolled students to 2.07%.

# Conclusions

In summary, we can draw some important conclusions.

Firstly, the problem of HEIs innovative potential formalization is solved through the systematization of relevant indicators into four components: physical capital potential, human capital potential, potential of government regulation, and higher education services market potential.

Secondly, the authors proposed the Ukrainian pedagogical HEIs innovation potential management ranking by the sum of places and proved the inverse relationship between the number of enrolled students and the HEIs sums of places.

Thirdly, for the first time, a statistical multicollinearity test was developed and implemented as part of the correlation analysis.

Fourthly, linear multifactorial regression analysis of innovation potential impact on the development of Ukrainian pedagogical HEIs was conducted, during which the priority of higher education services market potential is substantiated.

The proposed rating of the innovation potential management of HEIs, tested at the national level, is universal and can also be tested at the international level. The obtained linear multifactor model of the number of entrants according to the indicators of the HEIs innovation potential can be the basis for forecasting the development of Ukrainian pedagogical HEIs. These areas will be the prospects for further research by the authors.

# Acknowledgement

The publication was publicly funded by Ministry of Education and Science of Ukraine for developing of research project No. 0117U003855 "Institutional and technological design of innovation networks for Ukraine national security systemic providing", research project No. 0119U100179 "Development of scientific and methodological foundations and practical tools for evaluating of the product innovations commercial (market) prospects" and Project LET EDU 85399 / 17 (Italy).

# References

Al-Imarah, Ahmed and Shields, Robin. "MOOCs, disruptive innovation and the future of higher education: A conceptual analysis". Innovations in Education and Teaching International Vol: 56 issue 3 (2018): 258–269, https://doi.org/10.1080/14703297.2018.1443828.

Benneworth, Paul; Pinheiro, Rómulo and Karlsen, James. "Strategic agency and institutional change: investigating the role of universities in regional innovation systems (RISs)", Regional Studies Vol: 51 issue 2 (2017): 235–248, https://doi.org/10.1080/00343404.2016.1215599.

Berdyansk State Pedagogical University. "Maine page", http://www.bdpu.org (accessed June 28, 2020).

Berg, Barbro and Östergren, Bertil. "Innovation processes in higher education". Studies in Higher Education Vol: 4 issue 2 (1979): 261–268, https://doi.org/10.1080/03075077912331377027.

Biloshkurska, Nataliia. "Adaptive behavior models and their role in formation of enterprise economic security". Actual Problems of Economics Vol: 114 (2010): 101–105.

Biloshkurska, Nataliia. "Marketing research of pricing factors in a competitive market". Marketing and Management of Innovations Vol: 1 (2015): 24–31.

Biloshkurska, Nataliia; Biloshkurskyi, Mykola and Chvertko, Ludmyla. "Influence of the security market condition on the collective investment development". Scientific Bulletin of Polissia Vol: 3 part 2 (2017): 138–142, https://doi.org/10.25140/2410-9576-2017-2-3(11)-138-142.

Biloshkurska Nataliia, Biloshkurskyi Mykola, and Kravchenko Roman, "Marketing analysis of the strategic competitiveness of regional establishments of higher education", Economies' Horizons Vol: 2 (2017): 25–30, https://doi.org/10.31499/2616-5236.2(3).2017.128097.

Biloshkurska, Nataliia; Biloshkurskyi, Mykola and Omelyanenko, Vitaliy. "Evaluation of Ukrainian industry innovative development with a technological progress parameter". Scientific Bulletin of Polissia Vol: 1, part 2 (2018): 23–28, https://doi.org/10.25140/2410-9576-2018-2-1(13)-23-28.

Bogdan, Khmelnitsky. Melitopol State Pedagogical University. "Maine page", http://www.mdpu.org.ua (accessed June 28, 2020).

Borys, Grinchenko. Kyiv University, "Maine page", http://kubg.edu.ua (accessed June 28, 2020).

Bryan, Cordelia and Clegg, Karen. (eds.), Innovative Assessment in Higher Education: A Handbook for Academic Practitioners. New York: Routledge. 2019.

Donbas State Pedagogical University, "Maine page", http://www.slavdpu.dn.ua (accessed June 28, 2020).

Drohobych, Ivan Franko. State Pedagogical University. "Maine page", http://dspu.edu.ua (accessed June 28, 2020).

Enarson Harold, and Drucker Peter, "Innovation in higher education". The Journal of Higher Education Vol: 31 num 9 (1960): 495–501, https://doi.org/10.1080/00221546.1960.11777628.

Fetschenko Valentina, Shadoba Elena, Katkow Yuriy, Shchelikova Natalya, and Glushak Nikolay, "Management of innovative integrated structures of education, business and science at the regional level", Procedia – Social and Behavioral Sciences vol: 214 (2015): 243–251, https://doi.org/10.1016/j.sbspro.2015.11.673.

Findler, Florian; Schönherrand, Norma and Stacherl, Barbara. "Assessing the impacts of higher education institutions on sustainable development – An analysis of tools and indicators". Sustainability Vol: 11 num 1 (2019): 1–19, https://doi.org/10.3390/su11010059.

Giannopoulou, Eleni; Barlatier, Pierre-Jean and Pénin, Julien. "Same but different? Research and technology organizations, universities and the innovation activities of firms". Research Policy Vol: 48, issue 1 (2018): 223–233, https://doi.org/10.1016/j.respol.2018.08.008.

Giuri, Paola; Munari, Federico; Scandura, Alessandra and Toschi, Laura. "The strategic orientation of universities in knowledge transfer activities", Technological Forecasting and Social Change Vol: 138 (2018): 261–278, https://doi.org/10.1016/j.techfore.2018.09.030.

H. S. Skovoroda. Kharkiv National Pedagogical University. "Maine page", http://www.pu.ac.kharkov.ua (accessed June 28, 2020).

Hryhorii Skovoroda. Pereiaslav-Khmelnytskyi State Pedagogical University. "Maine page", http://www.phdpu.edu.ua (accessed June 28, 2020).

Khmelnytskyi Humanities and Pedagogical Academy. "Maine page", http://www.kgpa.km.ua (accessed June 28, 2020).

Kozma, Robert B. "A grounded theory of instructional innovation in higher education". The Journal of Higher Education Vol: 56 num 3 (1985): 300–319, https://doi.org/10.1080/00221546.1985.11780692.

Kryvyi, Rih. State Pedagogical University. "Maine page", https://kdpu.edu.ua (accessed June 28, 2020).

Kvitka, Sergiy; Starushenko, Galina; Koval, Viktor; Deforzh, Hanna and Prokopenko, Olha. "Marketing of Ukrainian higher educational institutions representation based on modeling of Webometrics Ranking". Marketing and Management of Innovations Vol: 3 (2019): 60–72, http://doi.org/10.21272/mmi.2019.3-05.

Lueddeke, George R. "Toward a constructivist framework for guiding change and innovation in higher education". The Journal of Higher Education Vol: 70 num 3 (1999): 235–260, https://doi.org/10.1080/00221546.1999.11780763.

National Pedagogical Dragomanov University. "Maine page", http://www.npu.edu.ua (accessed June 28, 2020).

Oleksandr, Dovzhenko. Hlukhiv National Pedagogical University, "Maine page", http://gnpu.edu.ua (accessed June 28, 2020).

Omelyanenko, Vitaliy; Semenets-Orlova, Inna; Khomeriki, Olena; Lyasota, Lyudmyla and Medviedieva, Yuliia. "Technology transfer management culture (education-based approach)", Problems and Perspectives in Management Vol: 16 num 3 (2019): 454–463, http://dx.doi.org/10.21511/ppm.16(3).2018.36.

Osvita.ua. "Scopus University Rankings 2019", http://osvita.ua/vnz/rating/64398 (accessed June 28, 2020).

Pavlo, Tychyna. Uman State Pedagogical University, "Maine page", https://udpu.org.ua (accessed June 28, 2020).

Poltava, V. G. Korolenko National Pedagogical University, "Maine page", http://pnpu.edu.ua (accessed June 28, 2020).

Prokopenko, Olha; Biloshkurska, Nataliia; Biloshkurskyi, Mykola and Omelyanenko, Vitaliy. "The role of banks in national innovation system: general strategical analytics". Financial and Credit Activity – Problems of Theory and Practice, Vol: 17 num 1 (2019): 380–394, https://doi.org/10.18371/fcaptp.v3i30.179455.

Ryan, James C. and Daly, Timothy M. "Barriers to innovation and knowledge generation: The challenges of conducting business and social research in an emerging country context". Journal of Innovation & Knowledge, Vol: 4 num 1 (2018): 47–54, https://doi.org/10.1016/j.jik.2017.10.004.

Schneckenberg, Dirk. "Understanding the real barriers to technology-enhanced innovation in higher education". Educational Research Vol: 51 issue 4 (2009): 411–424, https://doi.org/10.1080/00131880903354741.

Services search entrants 2010-2019. "Ranking lists 2019", https://abit-poisk.org.ua/rate-review (accessed June 28, 2020).

South Ukrainian National Pedagogical University named after K. D. Ushynsky. "Maine page", http://www.pdpu.edu.ua (accessed June 28, 2020).

Sumy State Pedagogical University named after A. S. Makarenko. "Maine page", http://www.sspu.sumy.ua (accessed June 28, 2020).

T. H. Shevchenko. National University "Chernihiv Collegium". "Maine page", http://chnpu.edu.ua (accessed June 28, 2020).

Ternopil Volodymyr Hnatiuk National Pedagogical University. "Maine page", http://www.tnpu.edu.ua (accessed June 28, 2020).

Ukrainian Engineering and Pedagogical Academy. "Maine page", http://www.uipa.edu.ua (accessed June 28, 2020).

Vargas, Valeria Ruiz; Lawthom, Rebecca; Prowse, Alicia; Randles, Sally and Tzoulas, Konstantinos. "Sustainable development stakeholder networks for organisational change in higher education institutions: A case study from the UK". Journal of Cleaner Production Vol: 208 (2018): 470–478, https://doi.org/10.1016/j.jclepro.2018.10.078.

Vinnytsia Mykhailo Kotsiubynskyi State Pedagogical University. "Maine page", http://www.vspu.edu.ua (accessed June 28, 2020).

Volodymyr Vynnychenko Central Ukrainian State Pedagogical University. "Maine page", https://www.cuspu.edu.ua (accessed June 28, 2020).

Webometrics. "Ukraine 2019. Ranking WEB of Universities", http://www.webometrics.info/en/Europe/Ukraine%20 (accessed June 28, 2020).

Yáñez, Susana; Uruburu, Ángel; Moreno, Ana and Lumbreras, Julio. "The sustainability report as an essential tool for the holistic and strategic vision of higher education institutions". Journal of Cleaner Production Vol: 207 num 1 (2018): 57–66, https://doi.org/10.1016/j.jclepro.2018.09.171.



# CUADERNOS DE SOFÍA EDITORIAL

Las opiniones, análisis y conclusiones del autor son de su responsabilidad y no necesariamente reflejan el pensamiento de **Revista Inclusiones**.

La reproducción parcial y/o total de este artículo debe hacerse con permiso de **Revista Inclusiones.**